SWPO3 (A)-COUNT DOOKU

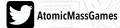
READ THIS FIRST

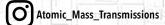
Be sure to use a pair of sharp hobby clippers to remove the miniature components from the sprue. Carefully clean the excess material and mold lines wia sharp hobby knife. Check the fit of each part before gluing. Use a small amount of hobby plastic glue to assemble the components. Use caution with all products and follow all manufacturer instructions. Adult supervision is recommended for children under the age of 16. Have fun!


JOIN THE COMMUNITY

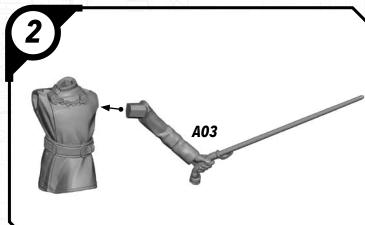
Use #ShatterPaint to share your miniature photos and be a **L AtomicMassGames** AtomicMassGames part of the Star Wars™: Shatterpoint community!

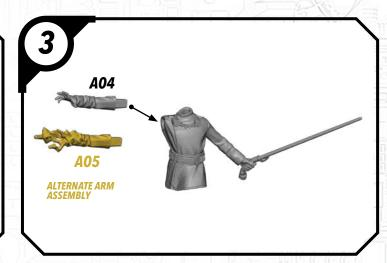


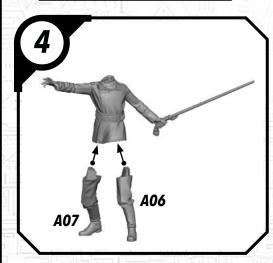

















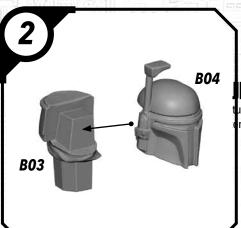


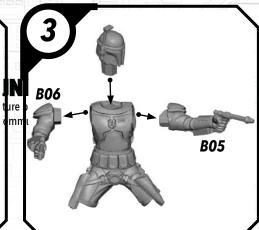
ALL PARTS SHOULD BE ASSEMBLED USING PLASTIC GLUE. PERMISSION GRANTED TO PRINT OR PHOTOCOPY FOR PERSONAL USE.





SWP03 (B)-JANGO FETT







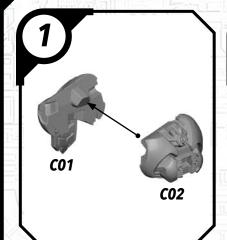


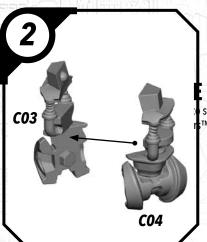







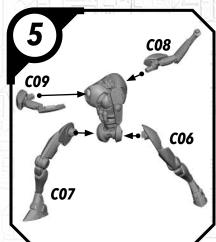
SWP03 (C)-MAGNAGUARD POSE A




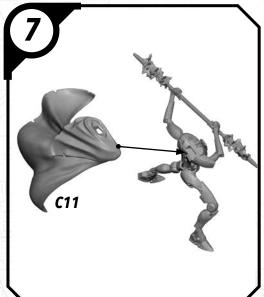









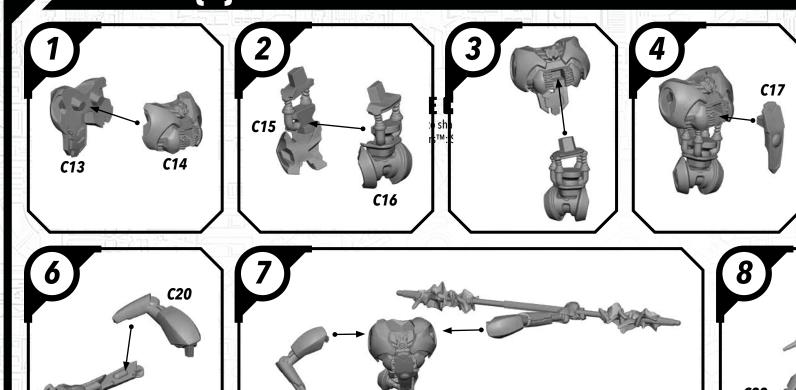


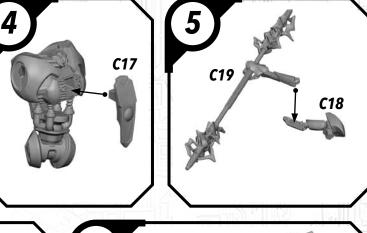


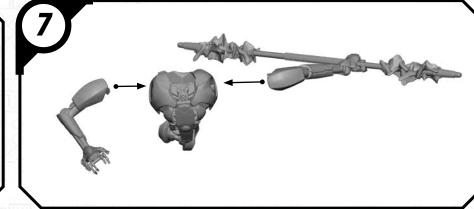


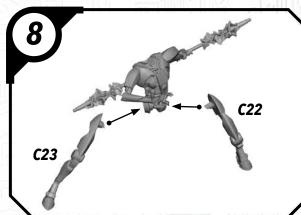


SWPO3 (C)-MAGNAGUARD POSE B

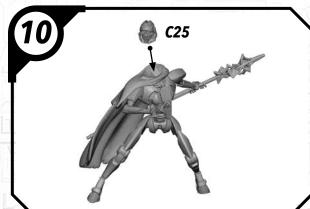














ALL PARTS SHOULD BE ASSEMBLED USING PLASTIC GLUE. PERMISSION GRANTED TO PRINT OR PHOTOCOPY FOR PERSONAL USE.

