




Spot It consists of 55 cards, each showing 8 icons. Between any 2 cards, there is always 1—and only 1 matching icon. Get ready to Spot it!



If you've never played **Spot It!** before, familiarize yourself with the game by drawing 2 cards at random and placing them faceup on the table so that everyone can see them. Find the matching icon between these 2 cards (same shape, same colour; only the size may be different). The first player to spot the matching icon must call out its name and draw 2 new cards, placing them on the table. Repeat these steps until all players clearly understand that there is always 1 and only 1 matching icon between any 2 cards.

That's it. Now you're ready to play Spot ItI




No matter which mini-game you're playing, the goal is always to be the fastest player to spot the matching icon between 2 cards and call it out.

♣ The Mini-Games

Spot It is a series of fast, challenging mini-games in which all players act simultaneously. You can play them in any order, or only play your favourites. The main goal is to have fun! It can be helpful to play a few practice rounds first to make sure everyone understands the rules.

The player who wins the most mini-games is the overall champion.

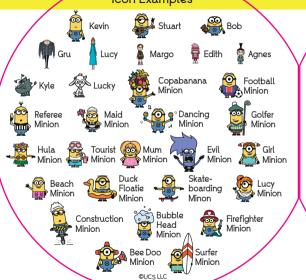



The first player to call out the name of the icon wins. In case of a tie, the first player to take or place the card wins.

Tied for First?

If 2 players are tied for first at the end of the game, the 2 players have a face-off. Each player draws 1 card and flips it faceup simultaneously. The first player to spot the matching icon between the cards and call it out wins. If 3 or more players are tied, play 1 round of "Hot Potato" to determine the winner.

Icon Examples





The Tower

1) Preparing the Game: Deal 1 card facedown to each player. Place the remaining cards faceup in the middle of the table to form the draw pile.

2) Object of the Game: To collect the most cards.

Setup: Example for 3 Players









Simultaneously, players flip
their cards faceup and try to spot the
1 symbol that appears on both the
centre card and their own card. As soon
as you find your match, call it out.
Then take the centre card and place it
faceup on top of your flipped card to
form a personal pile. Now use the new

ceup on top or your tupped card to orm a personal pile. Now use the new top card on your personal pile to find a match with the new centre card. Continue playing until the draw pile runs out of cards.

4) Winning the Game:

The player with the most cards wins.

The Well

- Preparing the Game: Place 1 card faceup in the middle of the table. Deal the remaining cards facedown as evenly as possible among all the players. These cards form their personal draw piles.
 - Object of the Game: To be the first player to get rid of all their cards.







Setup: Example for 3 Players

Simultaneously, players
flip their entire draw piles over so
they are faceup. If you are the first player
to spot the matching symbol on both your top
card and the centre card, call it out and place
your card on top of the centre pile; it immediately
becomes the new centre card. Use the new card revealed
on your personal pile to find a match with the centre
card. Continue playing until 1 player runs out of cards.



Hot Potato

(played over multiple rounds)

 Preparing the Game: Deal 1 card facedown to each player. Set aside the remaining cards to use later. Decide how many rounds you wish to play (5 minimum).

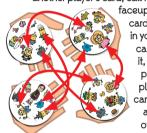
2) Object of the Game: To have the fewest cards after all the rounds have been played. This is accomplished by

getting rid of your cards each round.

Setup: Example for 4 Players



Simultaneously, players flip
their cards faceup. The cards must be
held flat in the palm of a steady hand. If you
spot a matching symbol between your card and
another player's card, call it out and place your card
faceup on top of the other player



faceup on top of the other player's
card. If you have 2 or more cards
in your hand, look only at your top
card for a match. When you spot
it, give all your cards to the other
player with the match. Continue
playing until 1 player has all the
cards. That player loses the round
and places the cards in front
of them. A new round starts

4) Winning the Game: At the end of the last round, the player with the fewest cards in front of them wins.

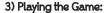
The Poisoned Gift

1) Preparing the Game: Deal 1 card facedown to each player. Place the remaining cards faceup in the middle of the table to form the draw pile.

2) Object of the Game: To have the fewest cards.



Setup: Example for 4 Players



Simultaneously, players flip their cards faceup. Players look for a match between the centre card and any other player's card. If you spot a match, call it out. Then take the centre card and place it on top of the other player's card on which you found the match. This is the "poisoned gift" because you give an unwanted card to an opponent. The revealed card on the draw pile becomes the new card that players use to find a match. Continue playing until the draw pile runs out of cards.

4) Winning the Game:

The player with the fewest cards wins.

Triplet

- 1) Preparing the Game: Place all the cards facedown in a pile. Take the first 9 cards and place them faceup on the table (as shown).
- 2) Object of the Game: To collect the most cards.



4

Simultaneously, players try
to find a matching symbol on any
3 cards. The same symbol must be present
on all 3 cards to make a matching set. As soon as
you find a matching set, call it out. Take the 3 cards
showing the matching symbol and replace them with
3 new cards. The game ends when there are fewer than
9 cards left and no more matching sets of 3 cards.

4) Winning the Game: The player with the most cards wins.







Credits

A game by Denis Blanchot, Jacques Cottereau, and Play Factory, with help from the Play Factory team, including: Jean-François Andreani, Toussaint Benedetti, Guillaume Gille-Naves and Igor Polouchine.

Published by Asmodee Group

www.asmodeena.com

Find Customer
SERIVICE AT

SERIVICE AT

Www.asmodeena.com

Find Customer
SERIVICE AT

SE