

— EXTREME OUTDOOR EDITION — **COPYRIGHT EXPLODING KITTENS 2020**

GOAL

The goal of the game is to win two rounds by earning the most points. You earn points by passing cards around the table and collecting 3-of-a-kind sets as fast as you can.

Some special sets trigger throwing battles where the first person to be hit by a Burrito loses a point.

COLLECT SETS AND AVOID THE AIRBORNE BURRITOS TO **ACHIEVE INFLATABLE DOMINANCE!**

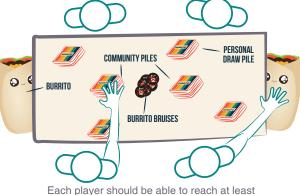
SETUP

Just two of you? Read this side first, then go see the 2-Player Variant section on the other side of this sheet.

Shuffle the deck of cards and deal out approximately 15 cards **face down** to each player (don't bother counting cards exactly—anything close to 15 cards is fine). Put this Personal Draw Pile to your right.

Split the remaining cards into two even(ish) piles and place them face down in the middle of the table to form the Community Piles.

Place the Burritos next to or under the table and the Burrito Bruises in the middle of the table.



1 Burrito and 1 Community Pile.

Each player should take the top 5 cards from their Personal Draw Piles and look at them. Leave the rest of the pile face down.

GAMEPLAY

Try to get 3 matching cards as quickly as you can by discarding cards in your hand (one at a time) and drawing new ones from your Personal Draw Pile.

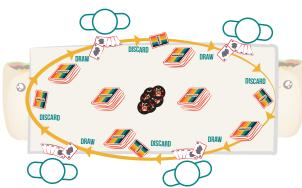
When you get a set of 3 matching cards, put them face up in front of you in a single pile (your Score Pile), and draw 3 more cards from your Personal Draw Pile.

You can NEVER have more than 5 cards in your hand, so always discard before you draw.

TAKING A TURN

There are no turns! All players go at the same time.

Draw cards from your Personal Draw Pile on your right and discard cards face down onto the Personal Draw Pile of the player to your left.



The cards will move from player to player around the table.

If you run out of cards in your Personal Draw Pile, you may draw from either of the Community Piles. You must resume drawing from your Personal Draw Pile once it has cards again.

WHAT A MESS

Your Personal Draw Pile is going to get very messy as the player next to you discards their cards into it. Don't worry—just grab whatever you can and keep going!

POINTS

If you get a set of 3 matching cards, it is worth <u>1 point</u>. Put it down in front of you in your Score Pile.

If you get a set of 3 Burrito Cards (Brawl, War, or Duel), it's worth 2 points, and it ALSO starts a battle.

NORMAL CARD SETS: +1 POINT



BATTLE CARD SETS: +2 POINTS





BATTLES

When you collect 3 matching Battle Cards, put them in your Score Pile and yell the name of the battle: Brawl, War, or Duel. When a battle is declared, all other gameplay stops.

BRAWL

When you play 3 matching Brawl Cards, the players to your right and your left are immediately in a Brawl. Each of them should try to grab a Burrito as quickly as possible and throw it at each other. The first of the two to get hit by a Burrito loses the Brawl.

SETS OF BRAWL CARDS

There are 2 kinds of Brawl Cards. You cannot make a set containing both colors of Brawl Cards.

WAR

When you play 3 matching War Cards, all players at the table (except for you) are immediately in a War and should try to grab a Burrito as quickly as possible and throw it at any other player. The first player to get hit by a Burrito (except for you) loses the War.

DUEL

When you play 3 matching Duel Cards, pick any 2 players (including yourself if you'd like). Those players each grab a Burrito and stand back to back. Both players will simultaneously say "3, 2, 1, Burrito!" As each number is said, both players will take a step away from each other in a straight line, and on "Burrito!" they turn and throw. The first player to get hit by a Burrito loses the Duel.



MAKING MISTAKES

If you don't have the correct set of 3 cards for the battle you declared, you lose the battle.

If you mistakenly grab a Burrito and you're not in a battle, you lose the battle.

In both cases, the battle is immediately over.











ENDING A BATTLE

If you lose a battle, take a **Burrito** Bruise and put it in your Score Pile. Burrito Bruises are worth -1 point. Only 1 Burrito Bruise is given out per battle.



After a battle, return the Burritos next to or under the table and grab your cards. The player who triggered the battle counts "3, 2, 1, Burrito!" to resume playing.

The winner of a battle does not receive anything other than avoiding negative points.

STARTING

Just pick a player to say "3, 2, 1, Burrito!" to start playing.

WINNING

The game is played in two rounds. The first round is over when the last Burrito Bruise is given out. The player with the most points wins that round. The winner of the round gets the Fear Me Badge and proudly



displays it on the table in front of them. Next, reset the table and play a second round.

At the end of round 2, if the person with the Fear Me Badge wins again, they win the game. If someone else wins the second round, that person must Duel the player with the Fear Me Badge to determine who wins the game.

TIFS

If 2 players tie at the end of either round, resolve the tie with a Duel.

If 3 or more players tie, reshuffle the entire deck and have 1 player draw until a War Card appears (this ensures all tied players start battling at the same time). It's now a War between the tied players. Once you're out, you cannot touch a Burrito. Continue until there's only 1 player left.

THAT'S IT! GO PLAY!



IF YOU HAVE QUESTIONS ABOUT BATTLES SEE THE OTHER SIDE.



THROW THROW BURRITO

NUANCES OF BATTLE

Original game design by Brian Spence Designed by Matthew Inman and Elan Lee Developed by Exploding Kittens

0 Q

BATTLE RULES

During a battle, the first player to get hit loses the battle. Any players who are not in a battle must put their cards down and stop playing until the battle is resolved.



Hitting a player who is not in the battle counts as a miss.

MULTIPLE BATTLES AT ONCE

If 2 or more battles of any kind are declared at approximately the same time, **all players** immediately start a War at the table. Any player can grab a Burrito and hit any other player. The first player hit must take a Burrito Bruise. Only 1 Burrito Bruise is given out at the end of the War.



TIES IN BATTLE

If any battle results in a tie because 2 players were hit simultaneously, the tied players must resolve the tie with a Duel.



HITTING, MISSING, AND CATCHING

HITTING

- Any time you throw a Burrito and hit another battling player, it counts as a hit.
- If a Burrito hits you first and then bounces onto the floor or an object, it counts as a hit.
- After any successful hit, the battle is immediately over.

MISSING

- Any time you throw a Burrito and do not hit another battling player, it counts as a miss.
- If you hit a player who is not in the battle, it counts as a miss.
- If a Burrito hits another object (table, chair, other player, other burrito, etc.) before hitting you, the throw counts as a miss.
- After any miss, any battling player can pick up the Burrito and immediately throw it again.

CATCHING

- If you catch a Burrito that's been thrown at you, the player who threw the Burrito loses the battle.
- You can catch a Burrito while holding another Burrito, but any successful catch ends the battle.
- If you try to catch a Burrito and you fumble and catch it, as long as it doesn't hit any other object (table, chair, wall, etc.) during your fumble, it counts as a catch.

THINGS YOU CAN AND CAN'T DO

YOU CAN

G

- Run, dodge, duck, or use objects or other players as shields.
- Use a Burrito as a shield to deflect a Burrito thrown at you.




YOU CAN'T

- Hold more than 1 Burrito at a time (unless you catch one while already holding one).
- Block another player from picking up a Burrito.
- Slap a Burrito toward a player. You must throw the Burrito.

Run, hide, or delay before firing in a Duel.

Use a Burrito to knock someone else's Burrito out of their hands.



- Use a Burrito like a bat to hit another player. You must throw the Burrito.
- Cheat. If it feels like cheating, it's probably cheating. If you cheat, you lose the battle.

MORE IMPORTANT THINGS

INFLATING AND PLACING YOUR BURRITOS

Inflate your shiny new Burritos with an air compressor or pump, otherwise you're stuck using your actual lungs like a fool, A FOOL. You're going to need all the lung capacity you can get while trying to survive the impending Burrito onslaught.

Place your big, ballooned Burritos on the table, under the table, or anywhere else that all players can grab at least one of them. If for some reason you can't fit them anywhere, try putting them in a communal area somewhere close by. The important thing is that no cheating cheatersons can get to one of them faster than anyone else.

- TWO-PLAYER VARIANT -

In a 2-player game, all battles are between the 2 players regardless of the type of battle.

Duels in a 2-player game work exactly the same as normal, but both players must simultaneously count "3, 2, 1, Burrito!" as they take their paces, turn, and throw.

Additionally, you can draw from either of the Community Piles or your Personal Draw Pile at any time (you don't have to wait until your Personal Draw Pile is empty).

2 DECKS -

If you have 2 copies of Throw Throw Burrito and more than 6 players, you can combine the games for up to 12 players.

Shuffle both decks together, use all 12 Burrito Bruises, 4 Inflatables, but only ONE Fear Me Badge.