

READ THIS FIRST

Be sure to use a pair of sharp hobby clippers to remove the miniature components from the sprue. Carefully clean the excess material and mold lines with a sharp hobby knife. Check the fit of each part before gluing. Use a small amount of hobby plastic glue to assemble the components. Use caution with all products and follow all manufacturer instructions. Adult supervision is recommended for children under the age of 16. Have fun!

JOIN THE COMMUNITY

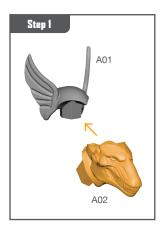
Use #PaintingProtocol to share your miniature photos and be a part of the Marvel: Crisis Protocol community!



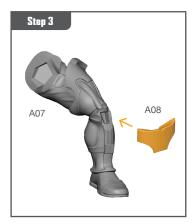




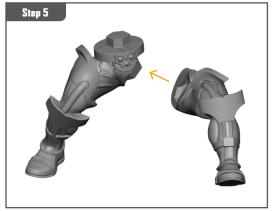
BETA RAY BILL ASSEMBLY GUIDE












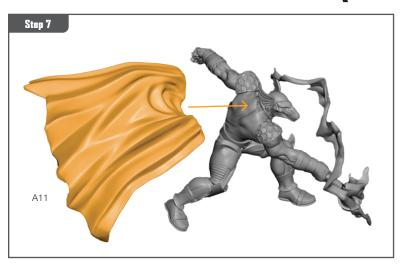


Permission granted to print or photocopy for personal use.



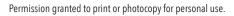


BETA RAY BILL ASSEMBLY GUIDE (CONTINUED)









ULIK ASSEMBLY GUIDE

