CRSS PROCED MINIATURES GAME CP 20

READ THIS FIRST

Read through the instruction booklet before assembling your miniatures. Be sure to use a pair of sharp hobby clippers to remove the miniature components from the sprue. Carefully clean the excess material and mold lines with a sharp hobby knife. Check the fit of each part before gluing. Use a small amount of hobby plastic glue to assemble the components. Use caution with all products and follow all manufacturer instructions. Adult supervision is recommended for children under the age of 16. Have fun!

CREDITS

Marvel Crisis Protocol

Game and Character Design William Shick Lead Developer Will Pagani Sculpting Director Dallas Kemp Digital Engineering Marco Segovia Sculptor Gael Goumon, Dave Kidd Miniature Painting Brendan Roy Marketing Josh Colón Graphic Design & Photography Jessy Stetson Editing Dan Henderson Art Director Zoë Robinson

Asmodee North America

Licensing Coordinator Sherry Anisi Director of Licensing Simone Elliott Plastics Production Management Justin Anger, Michael Blomberg Print Production Management Liza Lundgren, John Hannasch, Anne Kinner Publisher Steve Horvath

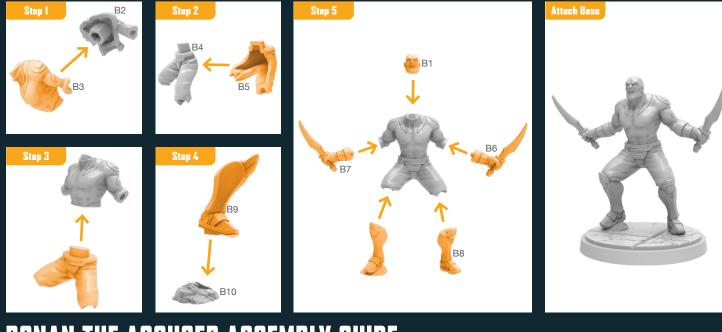
Marvel

Licensing Approvals Brian Ng

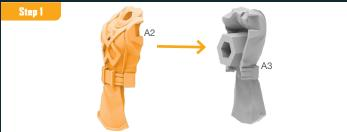


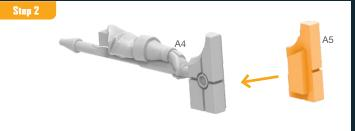


DRAX ASSEMBLY GUIDE

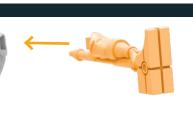


RONAN THE ACCUSER ASSEMBLY GUIDE





ep 3





Step 5 A10



