

### **READ THIS FIRST**

Read through the instruction booklet before assembling your miniatures. Be sure to use a pair of sharp hobby clippers to remove the miniature components from the sprue. Carefully clean the excess material and mold lines with a sharp hobby knife. Check the fit of each part before gluing. Use a small amount of hobby plastic glue to assemble the components. Use caution with all products and follow all manufacturer instructions. Adult supervision is recommended for children under the age of 16. Have fun!

#### Marvel Crisis Protocol

**Game and Character Design** 

William Shick

**Lead Developer** 

Will Pagani

**Sculpting Director** 

Dallas Kemp

**Digital Engineering** 

Marco Segovia, Evan Kang

Sculptor

Gael Goumon

**Miniature Painting** 

Brendan Roy

### **CREDITS**

Marketing

Josh Colón

**Graphic Design & Photography** 

Jessy Stetson

**Editing** 

Dan Henderson

**Art Director** 

Zoë Robinson

#### **Asmodee North America**

**Licensing Coordinators** 

Sherry Anisi Ariel Brooks **Director of Licensing** 

Simone Elliott

**Plastics Production Management** 

Justin Anger, Michael Blomberg

**Print Production Management** 

Liza Lundgren, John Hannasch, Anne Kinner

**Publisher** 

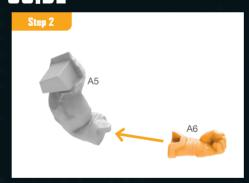
Steve Horvath

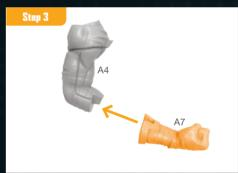
Marvel

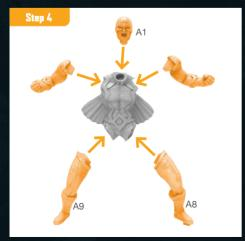
Licensing Approvals
Brian No

## **BLACK BOLT ASSEMBLY GUIDE**

















# MEDUSA ASSEMBLY GUIDE

